ARTICLE



Stock discrimination of two European squids (Illex coindetii, Loligo forbesii) by statolith shape analysis

Bianca T. C. Bobowski^{1,2} | Anne Marie Power³ | Finlay Burns⁴ | Pierluigi Carbonara^{5,6} | Danila Cuccu⁷ | Marilena Donnaloia⁶ | Maria Cristina Follesa⁷ | Ana Moreno⁸ | Inna M. Sokolova² | Maria Valls⁹ | Daniel Oesterwind¹

¹Thünen Institute of Baltic Sea Fisheries, Rostock, Germany

²Department of Marine Biology, University of Rostock, Rostock, Germany

³Ryan Institute, School of Natural Sciences, University of Galway, Galway, Ireland

⁴Marine Directorate – Scottish Government, Marine Laboratory, Aberdeen, UK

⁵Fondazione COISPA ETS, Bari, Italy

⁶COISPA Tecnologia & Ricerca, Bari, Italy

⁷Department of Life and Environmental Science, University of Cagliari, Cagliari, Italy

⁸IPMA, Instituto Português do Mar e da Atmosfera, Lisbon, Portugal

⁹Oceanographic Center of the Balearic Islands (COB-IEO, CSIC), Palma, Spain

Correspondence

Daniel Oesterwind, Thünen Institute of Baltic Sea Fisheries, Alter Hafen Süd 2, 18069 Rostock, Germany. Email: daniel.oesterwind@thuenen.de

Funding information

Evangelisches Studienwerk Villigst; European Union through the European Maritime and Fisheries Fund (EMFF)

Abstract

We evaluated the feasibility of classifying ommastrephid and loliginid squid species by statolith shape analysis into fisheries management units or stocks. Statoliths of *Illex coindetii* (Verany, 1839) and *Loligo forbesii* (Steenstrup, 1856) were studied from multiple areas of the North East Atlantic and Northern Mediterranean Sea during 2021–2022. *I. coindetii* and *L. forbesii* individuals were categorized into multiple stocks across the areas studied. Stocks migrating between fishing areas as well as multiple stocks in the same area, as identified for *L. forbesii* in this study, need to be considered for sustainable fisheries management.

KEYWORDS

broadtail shortfin squid, Loliginidae, Myopsida, Oegopsida, Ommastrephidae, statolith shape analysis, stock structure, veined squid

1 | INTRODUCTION

Cephalopods are increasingly important in commercial fisheries due to changes (extending or expanding) in their global distribution (Chen et al., 2006; Kooij et al., 2016; Oesterwind et al., 2022) and because finfish populations are declining worldwide (Sabolić et al., 2021). The landed biomass of squid, cuttlefish and octopus has steadily increased (Doubleday et al., 2016), from 2.7 million tonnes (Mt) in 1993 to a record high of 4.9 Mt in 2014 (FAO, 1998, 2022). Since 1980, East Asia and South America (Peru and Argentina) are main contributors to these landings (Ospina-Alvarez et al., 2022).

This is an open access article under the terms of the Creative Commons Attribution License, which permits use, distribution and reproduction in any medium, provided the original work is properly cited.

 $\ensuremath{\mathbb{C}}$ 2024 The Authors. Fisheries Management and Ecology published by John Wiley & Sons Ltd.

The veined squid Loligo forbesii is important in European fisheries and one of the most commonly caught myopsid squid in the North East Atlantic fishery (Pierce et al., 2013). Although Scotland and France target squid fishing (Marchal & Vermard, 2023; Young et al., 2006), L. forbesii is usually caught as bycatch in trawl nets that primarily target demersal fish species (Pierce et al., 2013). European Atlantic annual landings of loliginid squid species (which include L. forbesii, L. vulgaris, Alloteuthis media, A. subulata) ranged 8000-12,000 tonnes in the last 5 years, with highest yields from the North Sea and English Channel (ICES, 2023). The broadtail shortfin squid, Illex coindetii, is another commercially important species found throughout the Atlantic Ocean that is among the most important commercial species of its genus (Martínez et al., 2002). In Europe, this species is predominantly caught as bycatch in demersal and pelagic trawl fisheries (Sánchez et al., 1998) with landings of 5000-7000 tonnes per year (since 2018), mostly by Spanish Fisheries (ICES, 2023). For effective fisheries management and assessment, understanding population dynamics and defining management units (stocks) is crucial (Rodhouse et al., 2014). Fish stocks encompass the living resources within a population used for fishing, typically implying a self-sustaining population isolated from other stocks of the same species (FAO Fishery Glossary, n.d.). To support effective management, statolith shape analysis is a promising method for defining different stocks of a species, including squids (Fang et al., 2014; Green et al., 2015; Sheerin et al., 2022).

WILEY Fisheries Manage

Like other hard structures (beak, gladius or cuttlebone), statoliths can provide valuable information for species identification (Guo et al., 2021) and delineation of stocks (Green et al., 2015; Sheerin et al., 2022). Statoliths are paired calcified structures (Jackson, 1994) composed of aragonite crystals and organic matter (Liu et al., 2016). Several substances in a mineral structure inhibit, or favour, primary or secondary nucleation and control crystalline structure formation. These regulatory factors, in combination with the limited available space, lead to a certain mineral structure (Bettencourt & Guerra, 2000). Moreover, statolith size can vary among different cephalopod species and may be

influenced by their locomotion patterns. In slow-moving cephalopods, larger statoliths can be advantageous for detecting and responding to slow movements. Larger statoliths provide a greater inertial mass within the statocyst that potentially increases sensitivity to changes in acceleration and movement (Budelmann, 1988). Ommastrephid species, including I. coindetii, commonly known as flying squids or arrow squids, are highly active and agile swimmers (Muramatsu et al., 2013). In contrast, loliginid squids are slower swimmers (O'Dor et al., 1995). Consequently, the behaviour of I. coindetii is associated with significantly smaller statoliths than those of L. forbesii (Figure 1). Furthermore, bathymetry is assumed to affect behaviour and thereby influence statolith development and shape (Ching et al., 2022; Fang et al., 2018). Statolith growth, shape, and microstructure are also affected by temperature (Chemshirova et al., 2023; Moreno et al., 2012). In particular, the four main areas of statolith shape (dorsal dome, lateral dome, rostrum and wing; Figure 1) have distinguishing characteristics that can be used to differentiate among species within the same family (Fang & Chen, 2017). Furthermore, statolith shape can differentiate individuals from different stocks of the same species. For instance, a combination of genetic analysis and statolith shape analysis for L. forbesii revealed variations in statolith shape among individuals from different areas of the Irish Shelf (Sheerin et al., 2022). while microsatellites of L.forbesii from the North East Atlantic and Mediterranean Sea differed at a larger geographical scale (Göpel et al., 2022). Hence, genetic traits alone may not consistently differentiate stocks, but rather define isolated breeding groups. Populations may share spawning grounds (or partially exchange breeding individuals), but exist as distinct entities outside the spawning season, and consequently differ biologically, such as growth and maturity, and different seasonality patterns (Arvanitidis et al., 2002; Moreno et al., 2002). Therefore, a comprehensive understanding of the "stock concept" requires additional approaches (Begg et al., 1999) in some cases.

For sustainable use of fishery resources, management based on previously defined stocks is necessary. For example, along

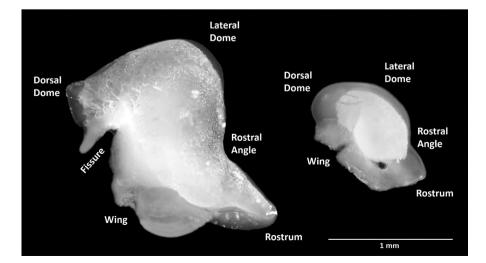


FIGURE 1 Photomicrograph of right-side statoliths from mature Q1 2021 North Sea Loligo forbesii (left) and Q3 2021 North Sea Illex coindetii (right) individuals with labelled key morphological features.

the northwest coast of Africa, the common octopus (Octopus vulgaris) is heavily exploited, with its three stocks already considered overfished (FAO, 2012). Management measures implemented to reduce fishing pressure on this species include fishing licences, closed seasons, minimum landing size limits and prohibitions on trawling in waters shallower than 20m (FAO, 2012; Fernández-Rueda & García-Flórez, 2007). However, octopuses are benthic species that migrate little, so their stock definition should be more straightforward than squid, which are known for migratory behaviour over medium to long distances, which might contribute to inadequate stock discrimination by genetic analysis (Göpel et al., 2022). Cephalopod management measures implemented by non-EU countries, Australia, New Zealand and Iceland, include licenced commercial fishing vessels, assessment of key stocks, catch restrictions and input controls (Marchal et al., 2016). The Magnuson-Stevens Fishery Conservation and Management Act of the United States also requires states to meet standards for fishing effort and management (NOAA, 2007). However, this management is either based on stock definition by species distribution, including timing and occurrence of larval and juvenile stages (for I. illecebrosus; Dawe & Hendrickson, 1998), or genetic analysis of L. pealeii (Shaw et al., 2012). For European cephalopods, no such management measures have been implemented (Bobowski et al., 2023), and cephalopod stocks are not currently differentiated based on biological characteristics for fisheries management. Therefore, stock differentiation is needed for commercially used cephalopod species (Jereb et al., 2015; Lishchenko et al., 2021) to ensure a sustainable fishery.

We evaluated the potential of statolith shape analysis to delineate loliginid and ommastrephid squid stocks across their distribution in European waters. We hypothesized that shape analysis would provide a more detailed view of spatial and temporal discrimination of stocks than genetic analysis. Our findings would provide relevant information for fisheries management and contribute to the development of more sustainable fishing of European squids.

2 | MATERIALS AND METHODS

2.1 | Sample collection and preparation

Squid samples were collected during ICES (International Council for the Exploration of the Sea) co-ordinated International Bottom Trawl Surveys (IBTS) and Mediterranean International Bottom Trawl Surveys (MEDITS), following standardized protocols (ICES, 2012, 2017). Samples were also collected during the Irish Anglerfish and Megrim Survey (IAMS) using standardized protocols (Reid et al., 2007) and the Scottish West Coast Groundfish Survey (SCOWCGFS) (ICES, 2020a). Samples were collected within a oneyear period, but in different quarters (Q) encompassing eight areas in the North East Atlantic and Northern Mediterranean Sea, including North Sea, Sea West of Scotland, Celtic Sea, Balearic Sea, Sea West of Sardinia, Sea East of Sardinia, Western Ionian Sea and South Adriatic Sea (Figure 2). Mediterranean samples were collected in Q3 2021, whereas North East Atlantic samples were collected in different year quarters (North Sea: Q1, Q3 2021; Sea West of Scotland: Q4 2021, Celtic Sea: Q1 2022).

Dorsal mantle length (DML, mm), total weight (W, 0.01g), sex and maturity stage (ICES, 2022) of I. coindetii and L. forbesii were measured or classified, and statoliths were extracted from the statocyst. Statoliths were cleaned with distilled water, affixed to a microscope slide using a thermoplastic adhesive (Crystalbond[™]) and photographed under reflected light with an Axiocam 105 colour camera attached to an Olympus BX60 microscope and microscopy software Zen 2 blue edition (ver.2.0.0.0 by Carl Zeiss Microscopy GmbH, 2011). Images of dust particles and fibres were removed from photographs to ensure that statolith outlines were suitable for Fourier shape analysis. To avoid ontogenetic bias due to development of the statolith wing (similar to I. illecebrosus, see Morris & Aldrich, 1984), only statoliths from adult I. coindetii (Maturity stage 2a-3b (Table 1)) were included. Broken statoliths were excluded. Of 441 total right-side statoliths, 187 statoliths were from I. coindetii and 254 statoliths were from L. forbesii. Due to the availability of two different seasonal data sets (Q1 and Q3) for each species from the North Sea (Table 1), seasonal differences were tested for this area.

2.2 | Statistical analyses

Statolith shape (contour) of I. coindetii and L. forbesii was extracted from a bitmap image, described with Elliptic Fourier Descriptors (EFDs) and principal component analysis (PCA) of EFDs, using SHAPE (ver.1.3 by Iwata & Ukai, 2002) software. Statolith shapes were normalized based on the first harmonic ellipse that corresponds to the first Fourier approximation to the contour information with a standardized size and orientation of the contour in accordance with the size and alignment of the major axis of the ellipse (Iwata & Ukai, 2002). A scatterplot was used to represent statolith shape differences for each sampled area (Q1 and Q3 North Sea samples combined) in the plane of first two principal components (PC1 and PC2) using the ggplot2 package in RStudio (ver.4.2.2 by Posit PBC, 2022). Partitioning of variation among groups, based on principal components, was assessed through permutational multivariate analysis of variance (PERMANOVA) using the vegan package in RStudio. A Bonferroni correction was implemented on p-values of multiple comparisons to reduce Type I errors. If multivariate spatial dispersions of variances were not homogenous, an analysis of similarities (ANOSIM) was used instead of PERMANOVA. To test for correlation between observed and predicted classes, PCAs were classified and analysed in Statistica (ver.14.0.1.25 by TIBCO, 2020). Maps of individuals in areas were created in Ocean Data View version 5.6.5 (Schlitzer, 2023). Additionally, an MDS plot was created in Primer v6.1.13 to visualize proximity of maturity stage 1 of L. forbesii in different areas.

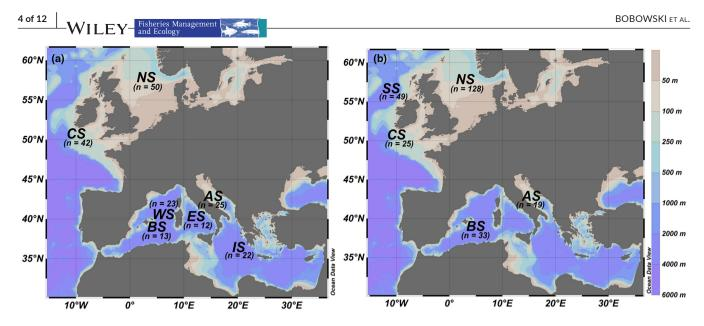


FIGURE 2 Sampling areas of *Illex coindetii* (a) and *Loligo forbesii* (b), with number of individuals analysed (n), in the North Sea (NS), Sea West of Scotland (SS), Celtic Sea (CS), Balearic Sea (BS), Sea West of Sardinia (WS), Sea East of Sardinia (ES), Western Ionian Sea (IS), South Adriatic Sea (AS) in the North East Atlantic and Northern Mediterranean Sea during 2021–2022.

 TABLE 1
 Biological characteristics of Illex coindetii and Loligo forbesii and quarters sampled for the North Sea in the North East Atlantic and Northern Mediterranean Sea during 2021-2022.

		DML (m	ım)		Weight	(g)			Maturity
Species	Sex	Min.	Max.	$Mean \pm SD$	Min.	Max.	$Mean \pm SD$	Individuals (n)	stage
I. coindetii	All males	79	197	144 ± 24.85	13	232	104 ± 45.94	85	
	All females	92	285	169 ± 33.37	16	549	132 ± 72.21	102	
	Q1 NS	79	158	122 ± 23.37	13	158	46 ± 24.39	27	2a, 2b
	Q3 NS	108	224	162 ± 30.77	33	331	143 ± 67.45	23	3a, 3b
L.forbesii	All juveniles	78	225	152 ± 79.04	24	320	164 ± 152.3	4	
	All males	72	485	195 ± 85.14	16	1820	256 ± 308.6	135	
	All females	74	365	184 ± 55.42	20	1057	223 ± 174.3	115	
	Q1 NS	107	356	214 ± 69.37	44	704	261 ± 166.7	58	2a, 2b, 3a
	Q3 NS	87	298	165 ± 49.81	25	595	164 ± 129.9	68	2a, 2b, 3a

Abbreviations: DML, dorsal mantle length; NS, North Sea; Q1, Sampling period Quarter 1 (25.01.2021–26.02.2021); Q3, Sampling period Quarter 3 (19.07.2021–17.08.2021).

3 | RESULTS

3.1 | Biological data

Mean dorsal mantle length (DML) of *l. coindetii* was shorter for males than females (Mann–Whitney *U*-test, $p \le 0.001$, Table 1). Mean DML of mature *L. forbesii* males did not differ from mature females (Mann– Whitney *U*-test, p = 0.825). For *l. coindetii* from the North Sea, mean DML was shorter (*t*-test, $p \le 0.001$), mean wet weight was lighter (Mann–Whitney *U*-test, $p \le 0.001$), and mean maturity stage was lower (Mann–Whitney *U*-test, $p \le 0.001$) in Q1 (including developing and maturing individuals) than in Q3 (including mature and spent individuals). Conversely, for *L. forbesii* from the North Sea, mean DML was longer (*t*-test, $p \le 0.001$), mean wet weight was heavier (Mann– Whitney *U*-test, $p \le 0.001$), mean maturity stage was higher (Mann–Whitney U-test, $p \le 0.001$) in Q1. However, both quarters included the same maturity categories: developing, maturing and mature individuals (Table 1).

3.2 | Statolith shape differences

For *I. coindetii*, mean statolith shape from the North Sea (Q1 and Q3 combined) differed more than from other regions (Mediterranean areas: Q3 2021, CS: Q1 2022). Compared to other areas, statoliths were more rounded, with a prominent wing and wide rostral angle (Figure 3). The first two principal components explained 63.61% (PC1: 38.54%; PC2: 25.07%) of statolith shape variation. Statolith shape grouped together in geographical distance-dependent groups (Figure 4). To achieve homogenous multivariate dispersion

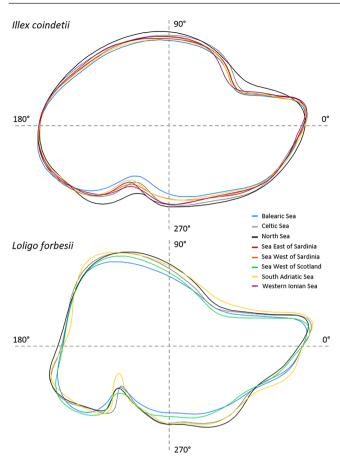


FIGURE 3 Mean statolith shapes of *Illex coindetii* and *Loligo forbesii* (all maturity stages and sexes) from the Balearic Sea (blue), Celtic Sea (grey), North Sea (Q1 & Q3 combined; black), Sea East of Sardinia (red), Sea West of Sardinia (orange), Sea West of Scotland (green), South Adriatic Sea (yellow), Western Ionian Sea (purple) of the North East Atlantic and Northern Mediterranean Sea during 2021–2022. Intersection of coordinate lines corresponds to the statolith centroid.

in space among areas, North Sea samples were excluded from PERMANOVA analysis (homogeneity when North Sea excluded: p=0.4175, $F_{5,131}=1.005$). Excluding the North Sea, statolith shape differed among all areas and the Balearic Sea, except South Adriatic Sea, and between the Celtic Sea and all areas, except the Sea East of Sardinia. Furthermore, Sardinian Seas and South Adriatic Sea did not differ in statolith shape; similarly, statolith shape from the North Sea did not differ from those from the Sea East of Sardinia (Table 2).

For *L. forbesii*, mean statolith shape from the North Sea (Q1 and Q3 combined) had a more pronounced dorsal dome and wing structure than from other areas (Mediterranean areas: Q3 2021, SS: Q4 2021, CS: Q1 2022) and were less pronounced from the Balearic Sea (Figure 3). PC1 (50.28%) and PC2 (12.77%) accounted for 63.05% of statolith shape variation (Figure 4). Statolith shape of individuals from North Sea and Celtic Sea was similar, whereas statolith shape of individuals from Scottish waters differed from these regions. Statolith shape of individuals from the Balearic Islands (part of the Mediterranean) was closer to that of Scottish individuals

es Management 屄

-WILEY

and differed from those in the Southern Adriatic Sea. Due to nonhomogenous multivariate dispersion in space of individual areas, a one-way ANOSIM was used for *L. forbesii* (Table 2). Statolith shape differed among all areas, except between the North Sea and Celtic Sea (Table S1).

3.3 | Area classification

Classification of *l. coindetii* to sample areas based on statolith shape was highly accurate, with >80% of specimens from the North East Atlantic and >50% overall from the Mediterranean correctly classified (Table 3). Within the Mediterranean, however, only ~33% of individuals from the Sea East of Sardinia were correctly classified. Classification of *L. forbesii* to sample areas based on statolith shape was also highly accurate, with 80%–90% of specimens classified to correct areas (Table 3), although only 44% from the Celtic Sea were correctly classified.

Within the North Sea, statolith shape did not differ significantly between FAO areas (https://www.fao.org/fishery/en/area/ 27/en) in both *I.coindetii* ($F_{1,48}$ =0.2108, p=0.64852) and *L.forbesii* ($F_{2,125}$ =0.5193, p=0.5962) (Table S8). However, statolith shape differed significantly between samples from Q1 and Q3 for both species (*I.coindetii* ANOSIM: p=0.006; *L.forbesii* PERMANOVA; p=0.006).

4 | DISCUSSION

We found that statolith shape variation of *I.coindetii* and *L.forbesii* distinguished among geographically and seasonally separated groups within the North East Atlantic and the Mediterranean, which we interpreted as stocks, in contrast to stock identification studies based on genetic variation (ICES, 2020b) that only revealed differences at a larger geographical scale for *L.forbesii* in European waters due to high migration rate (Göpel et al., 2022; Sheerin et al., 2022). Genetic stock discrimination may be limited for highly mobile species with large gene flow, whereas the present and other studies illustrate the use of statolith shape analysis to distinguish stocks of squid species on a smaller geographic scale (shape markers may indicate ecologically separate groups of species with similar migration patterns; Fang & Chen, 2017; Green et al., 2015; Guo et al., 2021; Sheerin et al., 2022).

High accuracy of correct area classification for North Sea and Celtic Sea and differences in statolith shape between areas, in the present study, suggests the presence of at least two distinct *l.coindetii* stocks in the North East Atlantic. Previously, single adult individuals without any evidence of reproduction occurred in the North Sea, which were thought to have migrated into the North Sea from adjacent waters (Oesterwind et al., 2020). The current reproductive success in the North Sea (first observed in 2016) probably results from rising temperatures and prevailing currents (Barrett et al., 2021; Oesterwind et al., 2022) and has led to an independent stock. The

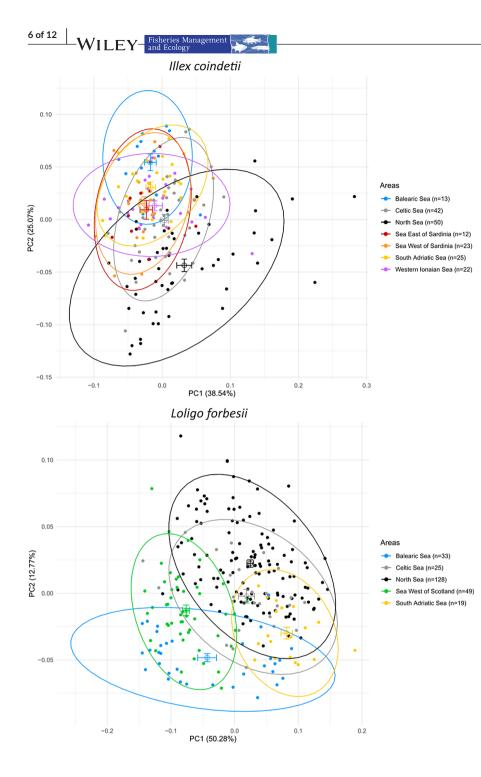


FIGURE 4 Principal components one and two of *Illex coindetii* and *Loligo forbesii* statolith shape from the Balearic Sea (blue), Celtic Sea (grey), North Sea (Q1 & Q3 combined; black), Sea East of Sardinia (red), Sea West of Sardinia (orange), Sea West of Scotland (green), South Adriatic Sea (yellow), and Western Ionian Sea (purple) of the North East Atlantic and Northern Mediterranean Sea during 2021–2022. Open circles represent the mean (± standard error) and ellipses encompass 95% of specimens from each area.

North Sea appears to be the northernmost breeding area, with main spawning grounds in the Central and Northern North Sea (Barrett et al., 2021), while floating egg masses have been observed in the Norwegian Channel (Ringvold et al., 2021). The bathymetry and hydrology of the North Sea, as a shelf sea with an average depth of 90m and a relatively narrow connection to the Atlantic Ocean (ESaTDOR, 2013), could prevent emigration from this area by passive drifting egg spheres and hatchlings of *l.coindetii*. Despite our observed differences in *l.coindetii* statolith shape between two sampling periods within the North Sea, this species has only one spawning season in the area (Oesterwind et al., 2020) and statolith shape did not differ among maturity stages (Q1: 2a, 2b; Q3: 3a, 3b) (Table S4).

Therefore, we assume only one stock is present in this region. Factors responsible for statolith shape differences between sampling quarters need to be studied in the future. Based on genetic homogeneity, Pierce et al. (2010) concluded that only one stock of *l.coindetii* occurs throughout the North East Atlantic, which could be interpreted as a single breeding stock with ecologically distinct sub-units (e.g., due to separate migration patterns). However, as mentioned above, a new stock of *l.coindetii* reproduced since at least 2016 in the North Sea (Barrett et al., 2021; Oesterwind et al., 2020). Hence, the North Sea stock was likely established since the study by Pierce et al. (2010), primarily due to the previously limited number of *l.coindetii* individuals found in this region (Oesterwind et al., 2010, 2015).

isheries Management

TABLE 2 Pairwise comparisons of *Illex coindetii* and *Loligo forbesii* statolith shape from the Balearic Sea, Celtic Sea, North Sea (Q1 & Q3 combined), Sea East of Sardinia, Sea West of Sardinia, Sea West of Scotland, South Adriatic Sea, and Western Ionian Sea in the North East Atlantic and Northern Mediterranean Sea during 2021–2022 using permutation MANOVAs, respectively one- way ANOSIM on Euclidian distance matrix.

		Balearic Sea	Celtic Sea	Sea east of S	ardinia	Sea west of S	Sardinia	South	Adriatic Sea
Illex coindetii	Celtic Sea	0.001	-	-		-		-	
MANOVA	S. E. o. Sardinia	0.033	0.601	-		-		-	
	S. W. o. Sardinia	0.049	0.010	1.000		-		-	
	S. Adriatic Sea	0.845	0.001	1.000		1.000		-	
	W. Ionian Sea	0.025	0.042	1.000		0.735		1.000	
		Balearic Sea	Celtic Sea	North Sea	Sea Eas	t of Sardinia	Sea West Sardir		South Adriatic Sea
Illex coindetii	Celtic Sea	0.001	-	-	-		-		-
ANOSIM	North Sea	0.004	0.001	-	-		-		-
	S. E. o. Sardinia	0.005	0.272	0.287	-		-		-
	S. W. o. Sardinia	0.027	0.021	0.011	0.434		-		-
	S. Adriatic Sea	0.238	0.001	0.001	0.224		0.178		-
	W. Ionian Sea	0.009	0.003	0.003	0.600		0.240		0.118
		Baleari	c Sea	Celtic Sea		North Sea		Sea Wes	t of Scotland
Loligo forbesii	Celtic Sea	0.001		-		-		-	
ANOSIM	North Sea	0.001		0.654		-		-	
	S. W. o. Scotland	0.001		0.001		0.001		-	
	S. Adriatic Sea	0.001		0.001		0.027		0.001	

Note: Significant comparisons (p < 0.05, adjusted with Bonferroni method) are shown in bold.

The Mediterranean I. coindetii population structure is described as a middle-course situation, involving a combination of C-type (multiple cohorts or microcohorts) and D-type (multiple, heavily overlapping cohorts) population structures (Sánchez et al., 1998). This conclusion corresponds with our findings, as the stock interpretation by statolith shape analysis in this area was more complex than in the North East Atlantic. The complexity was because of a high similarity of statoliths from southern Italy (Sea East of Sardinia, Western Ionian Sea, South Adriatic Sea) and lower classification accuracy, which collectively suggested a substantial exchange of individuals belonging to the species I. coindetii and the absence of distinct stocks in this part of the Mediterranean Sea. Furthermore, statolith shape from the Balearic Sea differed from all other areas, except the Southern Adriatic Sea, while the Celtic Sea and North Sea did not differ from the Sea East of Sardinia. We expected to find different stocks in geographically distant or topographically separated areas, such as the Balearic Sea and the Adriatic Sea (assuming different stocks in these areas). Unlike the Fourier method, which is based on cosine and sine functions, wavelets are well-suited for approximating data with sharp discontinuities (Graps, 1995; Libungan & Pálsson, 2015), and therefore future analysis using wavelets might detect differences between these regions. This shows the limitation of (Fourier) shape analysis and a need of further studies on determinants of statolith shape. However, we assume that the Mediterranean Sea harbours a separate I. coindetii stock in the Balearic Sea area, probably related to geomorphology and habitat characteristics (Quetglas et al., 2012), which would benefit from further research.

In L. forbesii, we found that statolith shape differed between the Balearic Sea and Adriatic Sea, whereas microsatellite analysis only revealed small differences between individuals from these two areas (Göpel et al., 2022). In general, due to a high rate of correct classification and differences in statolith shape of L.forbesii among most areas, we conclude that these regions harboured separate stocks of this species, at least at the times of year sampled. L. forbesii has varying spawning seasons within the North East Atlantic, encompassing Scottish waters, Celtic Sea, English Channel, Faroe Bank and North Sea (Gaard, 1987; Holme, 1974; Laptikhovsky et al., 2022; Oesterwind et al., 2022; Pierce et al., 1994, 2005). However, we found relatively high misclassification of L. forbesii samples from the Celtic Sea, and that statolith shape only failed to differ significantly between samples from the Celtic Sea and the North Sea, which suggests connectivity between the North Sea and Celtic Sea, a confirmed spawning area for L. forbesii (Laptikhovsky et al., 2022) connected by migration (Holme, 1974). Juvenile L. forbesii, hatched near the western end of the English Channel, migrate eastward to foraging areas in the eastern Channel and southern North Sea, and migrate back to the Celtic spawning areas in autumn (Holme, 1974). The timing of eastward migration within the English Channel likely depends on water temperature and can vary up to 150 days (Sims et al., 2001). Consequently, we conclude that statolith shape develops during foraging in the North Sea. Alternatively, lower classification accuracy in the Celtic Sea in our study may have been caused by small sample sizes from this area. In addition to the exchange between

LE 3 Classification matrix for Illex coindetii and Loligo forbesii from the Balearic Sea, Celtic Sea, North Sea (Q1 & Q3 combined), Sea East of Sardinia, Sea West of Sardinia, Sea West of	and, South Adriatic Sea, and Western Ionian Sea in the North East Atlantic and Northern Mediterranean Sea during 2021–2022.	
Bale	East Atlantic and Northern Me	

									Classification
Illex coindetii		Balearic Sea	Celtic Sea	North Sea	Sea E. of Sardinia	Sea W. of Sardinia	S. Adriatic Sea	W. Ionian Sea	success rate (%)
Observed area	Balearic Sea	7	2	0	1	0	1	2	53.85
	Celtic Sea	0	34	5	1	1	0	1	80.95
	North Sea	0	2	44	0	0	2	2	88.00
	S. E. o. Sardinia	0	1	2	4	1	0	4	33.33
	S. W. o. Sardinia	2	6	1	0	13	0	1	56.52
	S. Adriatic Sea	1	с	0	0	2	18	1	72.00
	W. Ionian Sea	0	c	1	0	0	6	12	54.55
		Predic	Predicted area						
									Classification
Loligo forbesii		Balearic Sea	ic Sea	Celtic Sea	North Sea	Sea W. of Scotland	S. Adri	S. Adriatic Sea	success rate (%)
Observed area	Balearic Sea	29		0	0	1	က		87.88
	Celtic Sea	5		11	8	0	1		44.00
	North Sea	1		7	112	6	2		87.50
	S. W. o. Scotland	1		с	б	40	2		81.63
	S. Adriatic Sea	0		0	2	0	17		89.47

BOBOWSKI ET AL.

-WILEY- Fisheries Management

North Sea/Celtic Sea, immigration from northern and western Scottish waters into the North Sea cannot be excluded, as indicated by migration patterns (Viana et al., 2009) and temporal patterns of egg mass, paralarvae, and mature female movements (Laptikhovsky et al., 2022). However, *L. forbesii* spawning also occurs in warmer months in the northern North Sea, so a "native" *L. forbesii* stock also occurs in the area (Laptikhovsky et al., 2022).

The occurrence of different *L. forbesii* stocks within the North Sea is also supported by different size classes and breeding populations. Pierce et al. (2005) described two different breeding populations in the North Sea, while Kristensen (1959) identified two size groups and speculated about disparate spawning areas - one in the English Channel and another in the North. However, Laptikhovsky et al. (2022) were not able to identify any evidence of spawning activity of *L. forbesii* in the English Channel so that it seems that Kristensen's (1959) former assumed southern spawning area is the Celtic Sea nowadays. Again, the combination of significant differences between the statolith shape of Q1 and Q3 North Sea individuals and the occurrence of different size classes infers that the North Sea harbours at least two temporally separated stocks of L. forbesii, namely individuals hatched in the Celtic Sea and North Sea spawners and very likely Scottish individuals (but the latter were not identified in this study). Furthermore, the slightly higher misclassification within the North Sea in Q1 (Tables S9 and S10) indicates that the stock mixture in Q1 is higher compared to Q3. It is not yet possible to quantify the mix of individuals spawning in the (northern) North Sea and those of Celtic and (presumably) Scottish west/north coast origin which use the North Sea as a foraging area.

Although L. forbesii, like I. coindetii, differed in statolith shape between sampling periods in the North Sea, L. forbesii size distribution and potential immigration from Scottish and Celtic waters clearly demonstrates that shape analysis itself provides only coarse stock identification that is not singularly interpretable without a multimethod approach (Sheerin et al., 2022). Rather, we propose that a combination of shape analysis and biological data (e.g., maturity, size and age) is sufficient for stock discrimination. The many factors that influence statolith shape are not completely understood or identified, which complicates interpretation of the results of shape analysis (Arkhipkin, 2005; Sheerin et al., 2022). For instance, some squid species are sexually dimorphic, including I.coindetii and L.forbesii (Jereb & Roper, 2010). Furthermore, some squids migrate separately in sex-specific schools (Kubodera et al., 1983; Sauer et al., 1992). Neither species are known to migrate separately by sex like other species (e.g., Todarodes sagittatus, Jereb et al., 2015; Doryteuthis gahi, Arkhipkin & Middleton, 2002), but sexually mature female I. coindetii were significantly larger than males, whereas male and female length in L.forbesii were similar in our study. Because of these biological differences, we tested for sex-specific differences in statolith shape (Tables S2 and S3). However, results indicated that statolith shape did not differ significantly between males and females.

We did find that statolith shape of *L.forbesii* differed with maturity stage (size or age) in Balearic and Scottish waters, which was d Ecology

Sel-Wiley

consistent with other research showing maturity stage (a proxy for age or size) of squid influencing statolith shape (Wang et al., 2021). Several factors may contribute to shape differences within a species (Arkhipkin & Bizikov, 2000). For example, we found that statoliths of earlier maturity stages (young small squid) differed in shape from later maturity stages (older larger squid), because statoliths from squid of earlier maturity stages were more similar than statoliths from squid of later maturity stages (Tables S6 and S7 and Figure S1). Potentially, statolith shape characteristics need time to develop (Sheerin et al., 2022). Furthermore, diet of L.forbesii from the Balearic Sea varied with body size and season, with larger squid migrating into offshore regions, potentially indicating that statolith shape differences between maturity stages can be affected by habitat type or different prey species (Valls et al., 2015). However, even if these differences were less pronounced than shape variations among regions, we recommend to compare only similar life stages for future stock identification by statolith shape analysis.

5 | CONCLUSION

Our findings indicate that statolith shape analysis is useful for stock discrimination on a large geographical scale. While extending the applicability of this method to stock discrimination of ommastrephid squids (I. coindetii) with less differentiated statolith forms, we also showed the limitation of this method and recommend combining statolith shape analysis with biological or genetic analysis for further stock discrimination. We found the seasonal occurrence of at least two different stocks of L. forbesii in the North Sea, i.e., Celtic Sea and North Sea spawners, and likely also some immigration from Scottish waters. Thus, our results confirm the presence of multiple stocks in the North Sea, which was previously inferred by the presence of different size classes (Gaard, 1987; Holme, 1974; Laptikhovsky et al., 2022; Oesterwind et al., 2022; Pierce et al., 1994, 2005). These results illustrate the advantage of including length distribution in fisheries management. Mixing of stocks from other areas through immigration and emigration (Celtic Sea and presumably Scottish waters) should be considered in sustainable fisheries management, after further investigation. A multi-method approach can be useful for cephalopod stock separation due to the extreme environmental responsiveness in life history traits within this taxon (Sheerin et al., 2022). An improved knowledge of the factors that influence statolith shape would improve our understanding of migration of stocks and thus connectivity of stocks from different areas.

ACKNOWLEDGEMENTS

BTCB thanks Dr Anne Sell and the technical assistants Samira Peter, Anne Georgi, Britta Rotzoll, Cornelia Albrecht and Thomas Hogh for their support and supervision in the laboratory. She also thanks Fedor Lishchenko for the introduction of SHAPE and Dr Christina Henseler as well as Dr Juan Santos for helping with RStudio queries. Furthermore, thanks to the crew and scientific officers of the *RV Dana* and *RV Celtic Explorer* who supplied samples, especially Susan 10 of 12 | WILEY-

Maersk Lusseau and Dr Eoghan Kelly, as well as Lisa Hendrickson for some literature recommendations. Last but not least we thank two anonymous reviewers and Michael J Hansen for their comments which have improved the manuscript. Open Access funding enabled and organized by Projekt DEAL.

FUNDING INFORMATION

This project was funded by the Begabtenförderungswerk Evangelisches Studienwerk Villigst e.V. Open-access funding enabled and organized by Projekt DEAL. The MEDITS surveys are cofunded by the European Union through the European Maritime and Fisheries Fund (EMFF) within the National Programme of collection, management and use of data in the fisheries sector and support for scientific advice regarding the Common Fisheries Policy.

CONFLICT OF INTEREST STATEMENT

There is no conflict of interest.

DATA AVAILABILITY STATEMENT

The data that support the findings of this study are available from the corresponding author upon reasonable request.

ETHICS STATEMENT

There is no approval necessary.

ORCID

Pierluigi Carbonara ^(D) https://orcid.org/0000-0002-2529-2535 Daniel Oesterwind ^(D) https://orcid.org/0000-0002-1093-4283

REFERENCES

- Arkhipkin, A.I. (2005) Statoliths as "black boxes" (life recorders) in squid. Marine and Freshwater Research, 56(5), 573. Available from: https:// doi.org/10.1071/MF04158
- Arkhipkin, A.I. & Bizikov, V.A. (2000) Role of the statolith in functioning of the acceleration receptor system in squids and sepioids. *Journal* of Zoology, 250(1), 31–55. Available from: https://doi.org/10.1111/j. 1469-7998.2000.tb00575.x
- Arkhipkin, A.I. & Middleton, D.A.J. (2002) Sexual segregation in ontogenetic migrations by the squid *Loligo gahi* around The Falkland Islands. *Bulletin of Marine Science*, 71(1), 109–127.
- Arvanitidis, C., Koutsoubas, D., Robin, J.-P., Pereira, J.M.F., Moreno, A., Da Cunha, M.M. et al. (2002) A comparison of the fishery biology of three Illex coindetii vérany, 1839 (Cephalopoda: Ommastrephidae) populations from the European Atlantic and Mediterranean waters. Bulletin of Marine Science, 71(1), 129–146.
- Barrett, C.J., MacLeod, E., Oesterwind, D. & Laptikhovsky, V. (2021) Ommastrephid squid spawning in the North Sea: oceanography, climate change and species range expansion. *Scientia Marina*, 85(1), 49–56. Available from: https://doi.org/10.3989/scimar.05065.005
- Begg, G.A., Friedland, K.D. & Pearce, J.B. (1999) Stock identification and its role in stock assessment and fisheries management: an overview. Fisheries Research, 43, 1–8.
- Bettencourt, V. & Guerra, A. (2000) Growth increments and biomineralization process in cephalopod statoliths. *Journal of Experimental Marine Biology and Ecology*, 248(2), 191–205. Available from: https://doi.org/10.1016/S0022-0981(00)00161-1
- Bobowski, B.T.C., Power, A.M., Pierce, G.J., Moreno, A., Iriondo, A., Valeiras, J. et al. (2023) Cephalopods, a gap in the European marine

strategy framework directive and their future integration. *Marine Biology*, 170(3), 26. Available from: https://doi.org/10.1007/s0022 7-022-04148-2

- Budelmann, B.-U. (1988) Morphological diversity of equilibrium receptor Systems in Aquatic Invertebrates. In: Atema, J., Fay, R.R., Popper, A.N., Tovalga, W.N. et al. (Eds.) Sensory biology of aquatic animals. New York, NY: Springer New York, pp. 757–782. Available from: https://doi.org/10.1007/978-1-4612-3714-3_30
- Chemshirova, I., Arkhipkin, A.I., Shaw, P. & McKeown, N.J. (2023) Integrated statolith and genomic analysis reveals high connectivity in the nektonic squid *Illex argentinus*: implications for management of an international cephalopod fishery. *ICES Journal of Marine Science*, 80, 1–15. Available from: https://doi.org/10.1093/icesjms/fsad128
- Chen, C.S., Pierce, G.J., Wang, J., Robin, J.P., Poulard, J.C., Pereira, J. et al. (2006) The apparent disappearance of *Loligo forbesi* from the south of its range in the 1990s: trends in *Loligo* spp. abundance in the northeast Atlantic and possible environmental influences. *Fisheries Research*, 78(1), 44–54. Available from: https://doi.org/10.1016/j. fishres.2005.12.002
- Ching, T.-Y., Yagishita, N., Yamaguchi, A., Wang, C.H. & Chen, C.S. (2022) Geographical variations in genetic group composition, life-history traits, and statolith shape for *Sepioteuthis* spp. in the Northwest Pacific. *Marine and Freshwater Research*, 73(8), 995–1010. Available from: https://doi.org/10.1071/MF21323
- Dawe, E.G. & Hendrickson, L.C. (1998) A review of the biology, population dynamics, and exploitation of short-finned squid in the Northwest Atlantic Ocean, in relation to assessment and management of the resource. *Scientific Council Meeting*, 1998, 1–33.
- Doubleday, Z.A., Prowse, T.A.A., Arkhipkin, A., Pierce, G.J., Semmens, J., Steer, M. et al. (2016) Global proliferation of cephalopods. *Current Biology*, 26(10), R406–R407. Available from: https://doi.org/10. 1016/j.cub.2016.04.002
- ESaTDOR. (2013) North Sea regional profile. Annex, 7, 81.
- Fang, Z. & Chen, X. (2017) Statolith-based species identification methods for ommastrephidae species. In: 2017 10th international congress on image and signal processing, BioMedical engineering and informatics (CISP-BMEI). Shanghai: IEEE, pp. 1–6. Available from: https://doi. org/10.1109/CISP-BMEI.2017.8302015
- Fang, Z., Chen, X., Su, H., Staples, K. & Chen, Y. (2018) Exploration of statolith shape variation in jumbo flying squid, *Dosidicus gigas*, based on wavelet analysis and machine learning methods for stock classification. *Bulletin of Marine Science*, 94(4), 1465–1482. Available from: https://doi.org/10.5343/bms.2017.1176
- Fang, Z., Liu, B., Li, J., Su, H. & Chen, X. (2014) Stock identification of neon flying squid (Ommastrephes bartramii) in the North Pacific Ocean on the basis of beak and statolith morphology. Scientia Marina, 78(2), 239–248. Available from: https://doi.org/10.3989/scimar.03991.06A
- FAO. (1998) FAO yearbook. Fishery Statistics. 86.1998,1. (FAO fisheries series, 54).
- FAO (Ed.). (2012) Review of the state of world marine fishery resources. Rome: FAO (FAO fisheries and aquaculture technical paper, 569).
- FAO. (2022) The state of world fisheries and aquaculture 2022. Rome: FAO. Available from: https://doi.org/10.4060/cc0461en
- FAO Fishery Glossary. (n.d.) fish stock European Environment Agency. Available from: https://www.eea.europa.eu/help/glossary/eeaglossary/fish-stock [Accessed 26th October 2023].
- Fernández-Rueda, P. & García-Flórez, L. (2007) Octopus vulgaris (Mollusca: Cephalopoda) fishery management assessment in Asturias (north-west Spain). Fisheries Research, 83(2-3), 351-354. Available from: https://doi.org/10.1016/j.fishres.2006.10.006
- Gaard, E. (1987) An investigation of the squid Loligo forbesi Steenstrup on Faroe Bank. International Council for the Exploration of the Sea (CM Papers and Reports), p. 9.
- Göpel, A., Oesterwind, D., Barrett, C., Cannas, R., Caparro, L.S., Carbonara, P. et al. (2022) Phylogeography of the veined squid,

Loligo forbesii, in European waters. Scientific Reports, 12, 7817. Available from: https://doi.org/10.1038/s41598-022-11530-z

- Graps, A. (1995) An introduction to wavelets. IEEE Computational Science and Engineering, 2(2), 50–61. Available from: https://doi.org/10. 1109/99.388960
- Green, C.P., Robertson, S.G., Hamer, P.A., Virtue, P., Jackson, G.D. & Moltschaniwskyj, N.A. (2015) Combining statolith element composition and Fourier shape data allows discrimination of spatial and temporal stock structure of arrow squid (*Nototodarus gouldi*). *Canadian Journal of Fisheries and Aquatic Sciences*, 72(11), 1609– 1618. Available from: https://doi.org/10.1139/cjfas-2014-0559
- Guo, J., Liu, D., Zhang, C., Tian, Y. & Li, Z. (2021) Using statolith shape analysis to identify five commercial Loliginidae squid species in Chinese waters. *Journal of Oceanology and Limnology*, 39(3), 1160– 1167. Available from: https://doi.org/10.1007/s00343-020-0139-x
- Holme, N.A. (1974) The biology of *Loligo Forbesi* Steenstrup (Mollusca: Cephalopoda) in the Plymouth area. *Journal of the Marine Biological Association of the United Kingdom*, 54(2), 481–503. Available from: https://doi.org/10.1017/S0025315400058665
- ICES. (2012) SISP 1 Manual for the International Bottom Trawl Surveys. Series of ICES Survey Protocols (2012–2020). Report, p. 68 https:// doi.org/10.17895/ices.pub.7577
- ICES. (2017) International bottom trawl survey in the Mediterranean: instruction manual. MEDITS Working Group, p. 106.
- ICES. (2020a) International bottom trawl survey working group (IBTSWG). ICES Scientific Reports, 2(92), 197. Available from: https:// doi.org/10.17895/ICES.PUB.7531
- ICES. (2020b) Stock Identification Methods Working Group (SIMWG), p. 32 https://doi.org/10.17895/ICES.PUB.7485
- ICES. (2022) Report of the workshop on sexual maturity staging of cephalopods (WKMSCEPH). ICES Expert Group reports (until 2018), p. 93 https://doi.org/10.17895/ICES.PUB.19280726
- ICES. (2023) Working group on cephalopod fisheries and life history (WGCEPH; outputs from 2022 meeting). ICES Scientific Reports, 5(1), 166. Available from: https://doi.org/10.17895/ICES.PUB. 21976718
- Iwata, H. & Ukai, I. (2002) SHAPE: a computer program package for quantitative evaluation of biological shapes based on elliptic Fourier descriptors. *Journal of Heredity*, 93(5), 384–385. Available from: https://doi.org/10.1093/jhered/93.5.384
- Jackson, G.D. (1994) Application and future potential of Statolith increment analysis in squids and Sepioids. Canadian Journal of Fisheries and Aquatic Sciences, 51(11), 2612–2625. Available from: https:// doi.org/10.1139/f94-261
- Jereb, P., Allcock, A.L., Lefkaditou, E.G., Piatkowski, U., Hastie, L., Pierce, G.J. et al. (2015) Cephalopod biology and fisheries in Europe: II. Species Accounts. https://doi.org/10.13140/RG.2.1.1081.6164
- Jereb, P. & Roper, C.F.E. (Eds.). (2010) Cephalopods of the world: an annotated and illustrated catalogue of cephalopod species known to date. Rome: Food and Agriculture Organization of the United Nations (FAO species catalogue for fishery purposes, 4).
- Kooij, J., Engelhard, G.H. & Righton, D.A. (2016) Climate change and squid range expansion in the North Sea. *Journal of Biogeography*, 43(11), 2285–2298. Available from: https://doi.org/10.1111/jbi. 12847
- Kristensen, I. (1959) The coastal waters of the Netherlands as an environment of molluscan life. *Basteria*, 23(Suppl. 1), 18–46.
- Kubodera, T., Pearcy, W.G., Murakami, K., Kobayashi, T., Nakata, J. & Mishima, S. (1983) Distribution and abundance of squids caught in surface gilnets in the subarctic Pacific, 1977–1981. Memoirs of the Faculty of Fisheries, Hokkaido University, 30(1/2), 1–49.
- Laptikhovsky, V., Allcock, A.L., Barnwall, L., Barrett, C., Cooke, G., Drerup, C. et al. (2022) Spatial and temporal variability of spawning and nursery grounds of *Loligo forbesii* and *Loligo vulgaris* squids in ecoregions of Celtic seas and greater North Sea. *ICES Journal of*

Marine Science, 79(6), 1918–1930. Available from: https://doi.org/ 10.1093/icesjms/fsac128

-WILEY

- Libungan, L.A. & Pálsson, S. (2015) ShapeR: an R package to study otolith shape variation among fish populations'. *PLoS ONE*, 10(3), 12. Available from: https://doi.org/10.1371/journal.pone.0121102
- Lishchenko, F., Perales-Raya, C., Barrett, C., Oesterwind, D., Power, A.M., Larivain, A. et al. (2021) A review of recent studies on the life history and ecology of European cephalopods with emphasis on species with the greatest commercial fishery and culture potential. *Fisheries Research*, 236, 105847. Available from: https://doi.org/10. 1016/j.fishres.2020.105847
- Liu, B.L., Cao, J., Truesdell, S.B., Chen, Y., Chen, X.J. & Tian, S.Q. (2016) Reconstructing cephalopod migration with statolith elemental signatures: a case study using *Dosidicus gigas*. *Fisheries Science*, 82(3), 425-433. Available from: https://doi.org/10.1007/s1256 2-016-0978-8
- Marchal, P., Andersen, J.L., Aranda, M., Fitzpatrick, M., Goti, L., Guyader, O. et al. (2016) A comparative review of fisheries management experiences in the European Union and in other countries worldwide: Iceland, Australia, and New Zealand. Fish and Fisheries, 17(3), 803–824. Available from: https://doi.org/10.1111/faf.12147
- Marchal, P. & Vermard, Y. (2023) Species targeting and discarding in mixed fisheries. *ICES Journal of Marine Science*, 80(3), 532–541. Available from: https://doi.org/10.1093/icesjms/fsac095
- Martínez, P., Sanjuan, A. & Guerra, A. (2002) Identification of Illex coindetii, I. Illecebrosus and I. Argentinus (Cephalopoda: Ommastrephidae) throughout the Atlantic Ocean; by body and beak characters. Marine Biology, 141(1), 131–143. Available from: https://doi.org/10. 1007/s00227-002-0796-7
- Moreno, A., Pereira, J., Arvanitidis, C., Robin, J.P., Koutsoubas, D., Perales-Raya, C. et al. (2002) Biological variation of *Loligo vulgaris* (Cephalopoda: Loliginidae) in the eastern Atlantic and Mediterranean. *Bulletin of Marine Science*, 71(1), 515–534.
- Moreno, A., Pierce, G.J., Azevedo, M., Pereira, J. & Santos, A.M.P. (2012) The effect of temperature on growth of early life stages of the common squid Loligo vulgaris. Journal of the Marine Biological Association of the United Kingdom, 92(7), 1619–1628. Available from: https:// doi.org/10.1017/S0025315411002141
- Morris, C. & Aldrich, F.A. (1984) Statolith development in the Ommastrephid squid Illex illecebrosus (Lesueur, 1821). American Malacological Bulletin, 2, 51–56. Available from: https://doi.org/10. 1007/s10531-022-02403-y
- Muramatsu, K., Yamamoto, J., Abe, T., Sekiguchi, K., Hoshi, N. & Sakurai, Y. (2013) Oceanic squid do fly. *Marine Biology*, 160(5), 1171–1175. Available from: https://doi.org/10.1007/s00227-013-2169-9
- NOAA. (2007) Magnuson-Stevens Fishery Conservation and Management Act. Public Law 94-265 As amended by the Magnuson-Stevens Fishery Conservation and Management Reauthorization Act (P.L. 109-479), Reauthorization Act of 2007. U.S. Department of Commerce, Washington, DC, pp 170. Available from: https:// media.fisheries.noaa.gov/dam-migration/msa-amended-2007.pdf
- O'Dor, R.K., Hoar, J.A., Webber, D.M., Carey, F.G., Tanaka, S., Martins, H.R. et al. (1995) Squid (*Loligo forbesi*) performance and metabolic rates in nature. *Marine and Freshwater Behaviour and Physiology*, 25(1–3), 163–177. Available from: https://doi.org/10.1080/10236 249409378915
- Oesterwind, D., Barrett, C.J., Sell, A.F., Núñez-Riboni, I., Kloppmann, M., Piatkowski, U. et al. (2022) Climate change-related changes in cephalopod biodiversity on the north East Atlantic shelf. *Biodiversity and Conservation*, 31(5–6), 1491–1518. Available from: https://doi.org/ 10.1007/s10531-022-02403-y
- Oesterwind, D., Bobowski, B.T.C., Brunsch, A., Laptikhovsky, V., van Hal, R., Sell, A.F. et al. (2020) First evidence of a new spawning stock of Illex coindetii in the North Sea (NE-Atlantic). *Fisheries Research*, 221, 9. Available from: https://doi.org/10.1016/j.fishres.2019.105384

WILEY-

- Oesterwind, D., Piatkowski, U. & Brendelberger, H. (2015) On distribution, size and maturity of shortfin squids (Cephalopoda, Ommastrephidae) in the North Sea. Marine Biology Research, 11(2), 188-196. Available from: https://doi.org/10.1080/17451000.2014. 894246
- Oesterwind, D., ter Hofstede, R., Harley, B., Brendelberger, H. & Piatkowski, U. (2010) Biology and meso-scale distribution patterns of North Sea cephalopods. Fisheries Research, 106(2), 141-150. Available from: https://doi.org/10.1016/j.fishres.2010.06.003
- Ospina-Alvarez, A., de Juan, S., Pita, P., Ainsworth, G.B., Matos, F.L., Pita, C. et al. (2022) A network analysis of global cephalopod trade. Scientific Reports, 12(1), 322. Available from: https://doi.org/10. 1038/s41598-021-03777-9
- Pierce, G.J., Allcock, L., Bruno, I., Bustamante, P., Gonzalez, A., Guerra, Á. et al. (2010) Cephalopod biology and fisheries in Europe. (ICES Cooperative Research Report, No. 303), p. 175.
- Pierce, G.J., Boyle, P.R., Hastie, L.C. & Santos, M.B. (1994) Diets of squid Loligo forbesi and Loligo vulgaris in the northeast Atlantic. Fisheries Research, 21(1-2), 149-163. Available from: https://doi.org/10. 1016/0165-7836(94)90101-5
- Pierce, G.J., Sauer, W., Allcock, A.L., Smith, J.M., Wangvoralak, S. & Jereb, P. et al. (2013) Loligo forbesii, veined squid. In: Phillips, B.F., Phillips, B.F. & Phillips, B.F. (Eds.) Advances in Squid Biology, Ecology and Fisheries. Part I, Myopsid squids. New York: Nova Science Publishers, pp. 73-108.
- Pierce, G.J., Zuur, A.F., Smith, J.M., Begoña Santos, M., Bailey, N., Chen, C.S. et al. (2005) Interannual variation in life-cycle characteristics of the veined squid (Loligo forbesi) in Scottish (UK) waters. Aquatic Living Resources, 18(4), 327–340. Available from: https://doi.org/10. 1051/alr:2005037
- Quetglas, A., Guijarro, B., Ordines, F. & Massutí, E. (2012) Stock boundaries for fisheries assessment and management in the Mediterranean: the Balearic Islands as a case study. Scientia Marina, 76(1), 17-28. Available from: https://doi.org/10.3989/scimar.2012.76n1017
- Reid, D.G., Allen, V.J., Bova, D.J., Jones, E.G., Kynoch, R.J., Peach, K.J. et al. (2007) Anglerfish catchability for swept-area abundance estimates in a new survey trawl. ICES Journal of Marine Science, 64(8), 1503-1511. Available from: https://doi.org/10.1093/icesjms/ fsm106
- Ringvold, H., Taite, M., Allcock, A.L., Vecchione, M., Péan, M., Sandulli, R. et al. (2021) In situ recordings of large gelatinous spheres from NE Atlantic, and the first genetic confirmation of egg mass of Illex coindetii (Vérany, 1839) (Cephalopoda, Mollusca). Scientific Reports, 11(1), 7168. Available from: https://doi.org/10.1038/s41598-021-86164-8
- Rodhouse, P.G.K., Pierce, G.J., Nichols, O.C., Sauer, W.H.H., Arkhipkin, A.I., Laptikhovsky, V.V. et al. (2014) Environmental effects on cephalopod population dynamics. In: Vidal, E.A.G. & Lesser, M. (Eds.) Advances in marine biology, London: Elsevier, pp. 99–233, Available from: https://doi.org/10.1016/B978-0-12-800287-2.00002-0
- Sabolić, I., Baltazar-Soares, M. & Štambuk, A. (2021) Incorporating evolutionary based tools in cephalopod fisheries management. Reviews in Fish Biology and Fisheries, 31(3), 485–503. Available from: https:// doi.org/10.1007/s11160-021-09652-0
- Sánchez, P., Gonzáles, A.F., Jereb, P., Laptikhovsky, V.V., Mangold, K.M. & Nigmatullin, C.M. (1998) Illex coindetii. In: Rodhouse, P.G., Dawe, E.G. & O'Dor, R.K. (Eds.) Squid recruitment dynamics: the genus Illex

as a model, the commercial Illex species and influence on variability, Vol. 376. Italy: FAO Fisheries Technical Paper, pp. 59-76 Available from: https://www.fao.org/3/w9000e/w9000e.pdf.

Sauer, W.H.H., Smale, M.J. & Lipinski, M.R. (1992) The location of spawning grounds, spawning and schooling behaviour of the squid Loligo vulgaris revnaudii (Cephalopoda: Myopsida) off the eastern Cape Coast, South Africa. Marine Biology, 114(1), 97-107. Available from: https://doi.org/10.1007/BF00350859

Schlitzer, R. (2023) Ocean Data View. Available from: https://odv.awi.de

- Shaw, P., Hendrickson, L., McKeown, N.J., Stonier, T., Naud, M.-J. & Sauer, W.H.H. (2012) Population structure of the squid Doryteuthis (Loligo) pealeii on the eastern coast of the USA: Reply to Gerlach et al. (2012). Marine Ecology Progress Series, 450, 285-287. Available from: https://doi.org/10.3354/meps09652
- Sheerin, E., Barnwall, L., Abad, E., Larivain, A., Oesterwind, D., Petroni, M. et al. (2022) Multi-method approach shows stock structure in Loligo forbesii squid. ICES Journal of Marine Science, 79(4), 1159-1174. Available from: https://doi.org/10.1093/icesjms/fsac039
- Sims, D.W., Genner, M.J., Southward, A.J. & Hawkins, S.J. (2001) Timing of squid migration reflects North Atlantic climate variability. Proceedings of the Royal Society of London. Series B: Biological Sciences, 268(1485), 2607-2611. Available from: https://doi.org/ 10.1098/rspb.2001.1847
- Valls, M., Cabanellas-Reboredo, M., Uranga, I. & Quetglas, A. (2015) Feeding ecology of two squid species from the western Mediterranean. Marine Ecology Progress Series, 531, 207-219. Available from: https://doi.org/10.3354/meps11347
- Viana, M., Pierce, G.J., Illian, J., MacLeod, C.D., Bailey, N., Wang, J. et al. (2009) Seasonal movements of veined squid Loligo forbesi in Scottish (UK) waters. Aquatic Living Resources, 22(3), 291-305. Available from: https://doi.org/10.1051/alr/2009026
- Wang, H., He, T., Lu, H., Liu, K., Chen, X., He, J. et al. (2021) Effects of sexual maturity and body size on statolith shape of Sthenoteuthis oualaniensis in the Northwest Indian Ocean. Journal of Fisheries of China, 45(8), 1350-1360. Available from: https://doi.org/10.11964/ jfc.20200712348
- Young, I.A.G., Pierce, G.J., Stowasser, G., Santos, M.B., Wang, J., Boyle, P.R. et al. (2006) The Moray firth directed squid fishery. Fisheries Research, 78(1), 39-43. Available from: https://doi.org/10.1016/j. fishres.2005.12.009

SUPPORTING INFORMATION

Additional supporting information can be found online in the Supporting Information section at the end of this article.

How to cite this article: Bobowski, B.T.C., Power, A.M., Burns, F., Carbonara, P., Cuccu, D., Donnaloia, M. et al. (2024) Stock discrimination of two European squids (Illex coindetii, Loligo forbesii) by statolith shape analysis. Fisheries Management and Ecology, 00, e12689. Available from: https:// doi.org/10.1111/fme.12689